

# SIEMENS

## Data sheet

## 3RU1116-1DB0

 Overload relay 2.2...3.2 A For motor protection Size S00, Class 10 Contactor mounting Main circuit: screw terminal Auxiliary circuit: screw terminal Manual-Automatic-Reset !!! Phased-out product !!! Successor is SIRIUS 3RU2 Preferred successor type is >>3RU2116-1DB0<<

Figure similar

Product brand name	SIRIUS
Product designation	thermal overload relay
General technical data	
Size of overload relay	S00
Size of contactor can be combined company-specific	S00
Power loss [W] total typical	6.6 W
Insulation voltage with degree of pollution 3 rated	690 V
value	
Surge voltage resistance rated value	6 kV
Protection class IP	
• on the front	IP20
Shock resistance	8g / 10 ms
Type of protection	DMT 98 ATEX G 001
Protection against electrical shock	finger-safe
Reference code acc. to DIN EN 81346-2	F

### Ambient conditions


Installation altitude at height above sea level

• maximum	2 000 m		
Ambient temperature			
during operation	-20 +70 °C		
during storage	-55 +80 °C		
during transport	-55 +80 °C		
Relative humidity during operation	100 %		
Main circuit			
Number of poles for main current circuit	3		
Adjustable pick-up value current of the current-	2.2 3.2 A		
dependent overload release Operating voltage			
	690 V		
<ul> <li>at AC-3 rated value maximum</li> </ul>	090 V		
Auxiliary circuit			
Number of NC contacts for auxiliary contacts	1		
Number of NO contacts for auxiliary contacts	1		
Number of CO contacts			
<ul> <li>for auxiliary contacts</li> </ul>	0		
Operating current of auxiliary contacts at AC-15			
• at 24 V	3 A		
● at 110 V	3 A		
• at 120 V	3 A		
• at 125 V	3 A		
• at 230 V	2 A		
• at 400 V	1 A		
Operating current of auxiliary contacts at DC-13			
• at 24 V	1 A		
• at 110 V	0.22 A		
• at 125 V	0.22 A		
• at 220 V	0.11 A		
Protective and monitoring functions Trip class	CLASS 10		
The class			
Short-circuit protection			
Design of the fuse link			
• for short-circuit protection of the auxiliary switch	fuse gL/gG: 6 A, quick: 10 A		
required			
Installation/ mounting/ dimensions			
Mounting position	with vertical mounting surface +/-135° rotatable, with vertical mounting surface +/- 45° tiltable to the front and back		
Height	87 mm		
Width	45 mm		
Depth	78 mm		

Required spacing	
<ul> <li>with side-by-side mounting</li> </ul>	
— forwards	0 mm
— Backwards	0 mm
— upwards	0 mm
— downwards	0 mm
— at the side	0 mm
● for grounded parts	
— forwards	0 mm
— Backwards	0 mm
— upwards	0 mm
— at the side	6 mm
— downwards	0 mm
• for live parts	
— forwards	0 mm
— Backwards	0 mm
— upwards	0 mm
— downwards	0 mm
— at the side	6 mm

Con	nectior	o/Torr	minala
	nection	is/ i eri	Tilliais

No		
screw-type terminals		
screw-type terminals		
2x (0.5 1.5 mm²), 2x (0.75 2.5 mm²), 2x 4 mm² max.		
2x (0.5 1.5 mm²), 2x (0.75 2.5 mm²)		
2x (20 16), 2x (18 14), 2x 12		
-		
2x (0.5 1.5 mm²), 2x (0.75 2.5 mm²)		
2x (0.5 1.5 mm²), 2x (0.75 2.5 mm²)		
2x (20 16), 2x (18 14)		



Confirmation

### Further information

Information- and Downloadcenter (Catalogs, Brochures,...) http://www.siemens.com/industrial-controls/catalogs

Industry Mall (Online ordering system)

https://mall.industry.siemens.com/mall/en/en/Catalog/product?mlfb=3RU1116-1DB0

#### Cax online generator

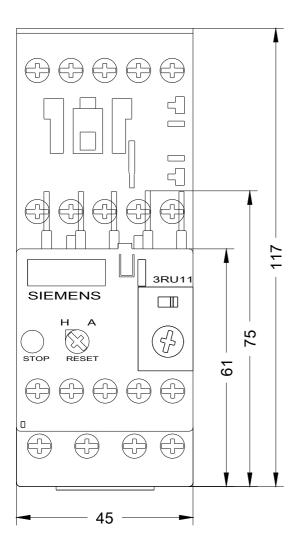
http://support.automation.siemens.com/WW/CAXorder/default.aspx?lang=en&mlfb=3RU1116-1DB0

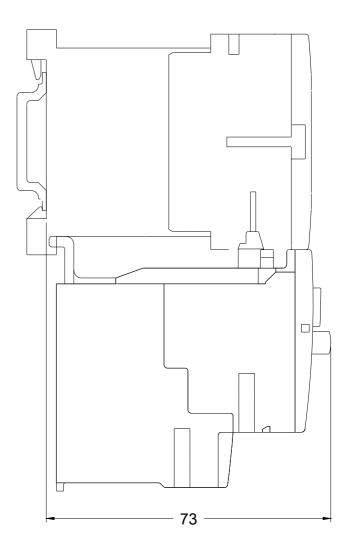
Service&Support (Manuals, Certificates, Characteristics, FAQs,...) https://support.industry.siemens.com/cs/ww/en/ps/3RU1116-1DB0

Image database (product images, 2D dimension drawings, 3D models, device circuit diagrams, EPLAN macros, ...) http://www.automation.siemens.com/bilddb/cax\_de.aspx?mlfb=3RU1116-1DB0&lang=en

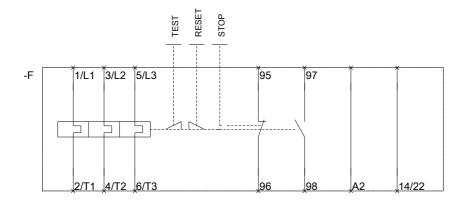
Characteristic: Tripping characteristics, I<sup>2</sup>t, Let-through current https://support.industry.siemens.com/cs/ww/en/ps/3RU1116-1DB0/char

Further characteristics (e.g. electrical endurance, switching frequency) http://www.automation.siemens.com/bilddb/index.aspx?view=Search&mlfb=3RU1116-1DB0&objecttype=14&gridview=view1





MEBIERSASHI



**MVERIFORRO** 

last modified:

09/25/2018 🖸